





# Ultra Low Profile 0805 Balun 50Ω to 50Ω Balanced

#### **Description**

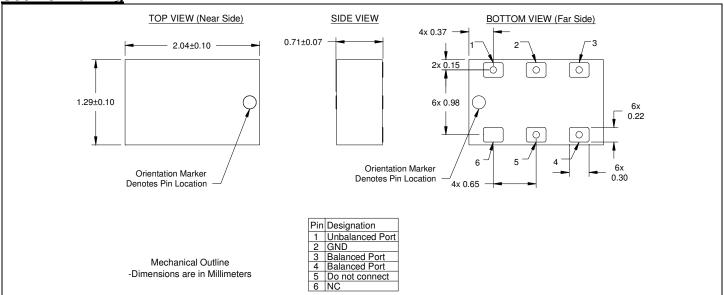
The B0322J5050AHF is a low profile sub-miniature balanced to unbalanced transformer designed for differential inputs and output locations on next generation wireless chipsets in an easy to use surface mount package covering the GSM frequency. The B0322J5050AHF is ideal for high volume manufacturing and is higher performance than traditional ceramic and lumped element baluns. The B0322J5050AHF has an unbalanced port impedance of  $50\Omega$  and a  $50\Omega$  balanced port impedance. This transformation enables single ended signals to be applied to differential ports on modern semiconductors. The output ports have equal amplitude (-3dB) with 180 degree phase differential. The B0322J5050AHF is available on tape and reel for pick and place high volume manufacturing.

**Detailed Electrical Specifications:** Specifications subject to change without notice.

•	epositions subject to straings without the	ROOM (25°C)			
Features:	Parameter	Min.	Тур.	Max	Unit
• 300 – 2200 MHz	Frequency	300		2200	MHz
<ul><li>0.7mm Height Profile</li><li>50 Ohm to 2 x 25 Ohm</li></ul>	Unbalanced Port Impedance		50		Ω
Low Insertion Loss	Balanced Port Impedance		50		Ω
Surface Mountable	Return Loss	12.2	16		dB
Tape & Reel	Insertion Loss*		1.3	1.6	dB
Non-conductive Surface Rolls Compliant	Amplitude Balance		1.1	1.3	dB
<ul><li>RoHS Compliant</li><li>Halogen Free</li></ul>	Phase Balance		17	21	Degrees
Tidiogen 1100	CMRR		15		dB
	Power Handling			2	Watts
	Operating Temperature	-55		+85	<u>°</u> C

<sup>\*</sup> Insertion Loss stated at room temperature (Insertion Loss is approximately 0.1 dB higher at +85 °C)

# **Outline Drawing**

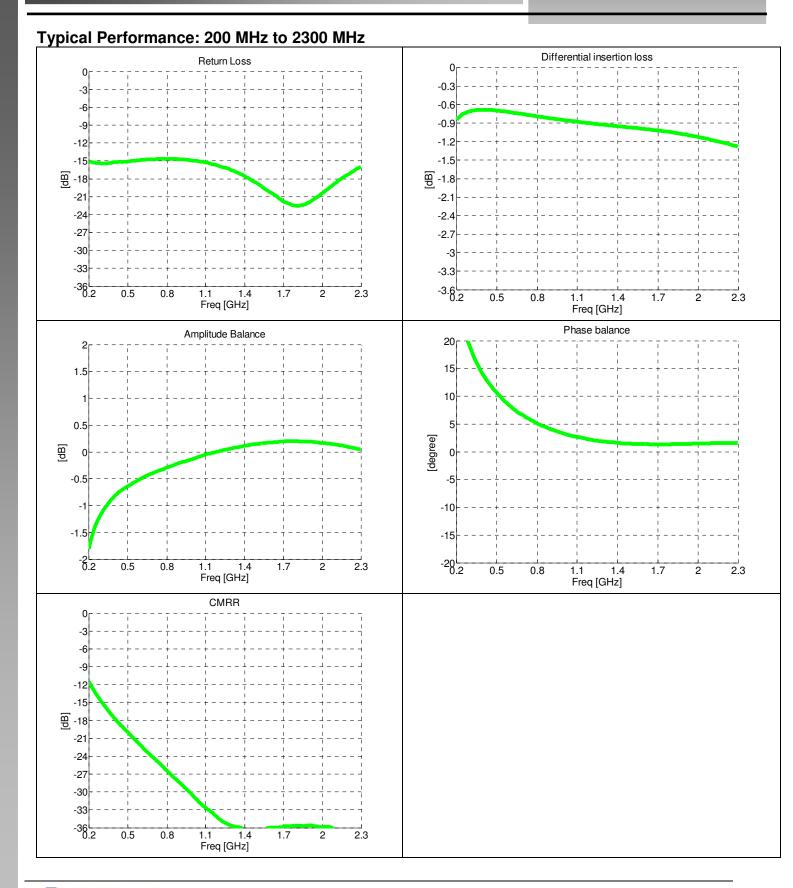




Visit us at www.Anaren.com

USA/Canada: (315) 432-8909 Toll Free: (800) 411-6596 Europe: +44 2392-232392 Asia: +86 512-62749282





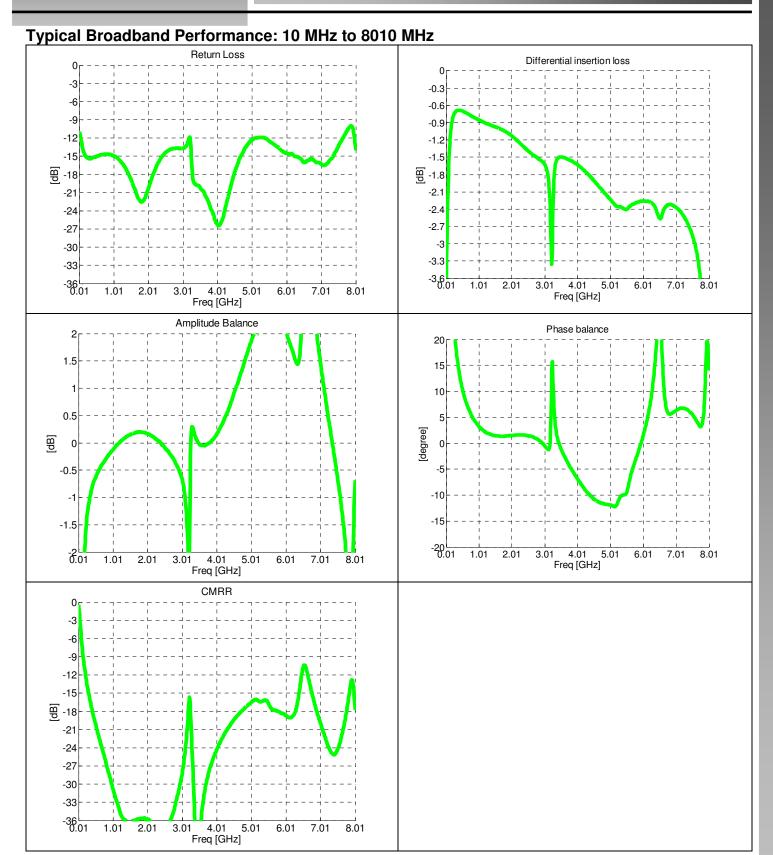


Visit us at www.Anaren.com

USA/Canada: (315) 432-8909 Toll Free: (800) 411-6596 Europe: +44 2392-232392 Asia: +86 512-62749282









Visit us at www.Anaren.com

USA/Canada: (315) 432-8909 Toll Free: (800) 411-6596 Europe: +44 2392-232392 Asia: +86 512-62749282

# **Model B0322J5050AHF**



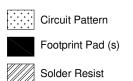


### **Mounting Configuration:**

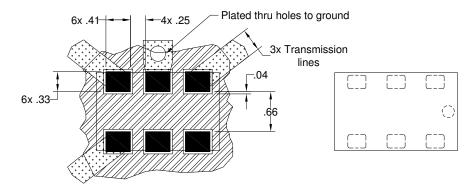
In order for Xinger surface mount components to work optimally, the proper impedance transmission lines must be used to connect to the RF ports. If this condition is not satisfied, insertion loss, Isolation and VSWR may not meet published specifications.

All of the Xinger components are constructed from organic PTFE based composites which possess excellent electrical and mechanical stability. Xinger components are compliant to a variety of ROHS and Green standards and ready for Pb-free soldering processes. Pads are Gold plated with a Nickel barrier.

An example of the PCB footprint used in the testing of these parts is shown below. In specific designs, the transmission line widths need to be adjusted to the unique dielectric coefficients and thicknesses as well as varying pick and place equipment tolerances.



Dimensions are in Millimeters Mounting Footprint





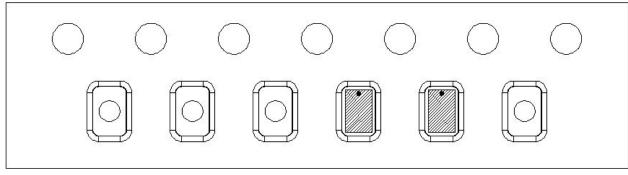
USA/Canada: (315) 432-8909 Toll Free: (800) 411-6596 Europe: +44 2392-232392

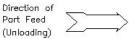
Asia: +86 512-62749282



## **Packaging and Ordering Information**

Parts are available in reel and are packaged per EIA 481-D. Parts are oriented in tape and reel as shown below. Minimum order quantities are 4000 per reel.





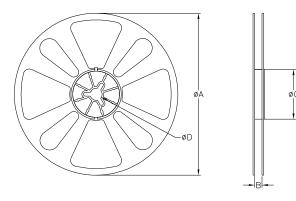


TABLE 1						
QUANTITY/REEL	REEL DIMENSIONS mm					
	ØΑ	177.80				
4000	В	8.00				
	ФC	50.80				
	ØD	13.00				